# E MOUNT SERIES (E21/E22)

### **Features**

- Lightweight, low-profile, all-attitude isolators
- Available as standard plate type (E21) or optional cup type (E22)
- Axial to radial stiffness of 1:1
- Sturdy, reliable construction

### Benefits

- Fail-safe
- Survives a 30g, 11 millisecond shock input at rated load

### **Load Range**

• 3 load ratings to 10 lbs. per mount

Low-profile, all-attitude isolators for vibration and shock protection.



Barry E Series Mounts are designed for optimum shock and vibration isolation of lightweight electronic equipment, where space is a concern. E-Mounts are ideal for isolation where random vibration environments occur, such as in military or commercial aircraft applications.

#### **Applications**

- Equipment in commercial or military jet aircraft
- Missile electronics
- Ruggedized disk drives
- Random vibration environments

NATURAL FREQUENCY	25-40 Hertz
TRANSMISSIBILITY AT RESONANCE	4.0 Max.
RESILIENT ELEMENT	Hi-Damp Silicone
STANDARD MATERIALS	Aluminum w/zinc plated core
WEIGHT	E21 = .023 lbs. E22 = .045 lbs.

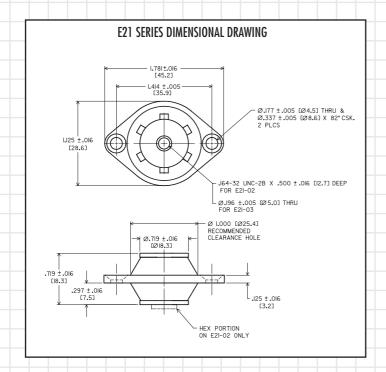
#### **Environmental Data**

 Hi-Damp Silicone operating temperature range is -67°F to +300°F (-55°C to +150°C) and storage temperature range is -100°F to +300°F (-75°C to +150°C). Elastomer is fungus and ozone resistant and meets environmental requirements of MIL-E-5400.



# E Mount Series (E21)

## **Dimensions & Performance Characteristics**



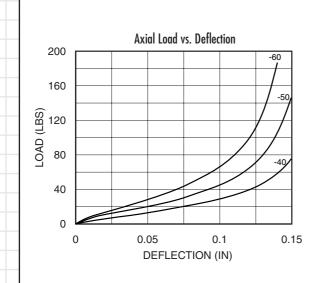
ш					
	LOAD RATINGS				
	Max. Load/Mount (lbs.)	Plate Type Tapped Core	Plate Type Thru Core	Weight (lbs.)	
ł	4.50	E21-02-40	E21-03-40	.023	
ł	7.00	E21-02-50	E21-03-50		
	10.00	E21-02-60	E21-03-60		

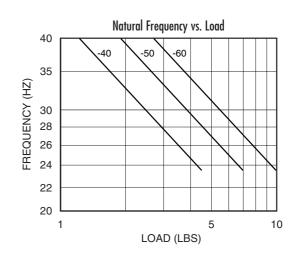
Dimensions and data are subject to change without notice.

For technical, design, or application assistance, call toll free:

1-800-BARRY MA

#### E21 and E22 Series Performance Data







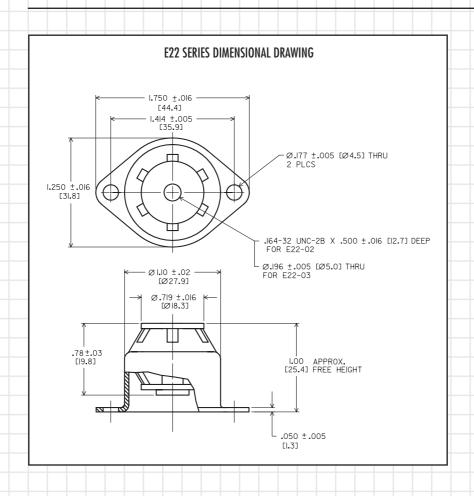
THE STEADY FORCE IN SHOCK & VIBRATION ISOLATION

Barry Controls

40 Guest Street • Brighton, MA 02135-9105 • (617) 787-1555 • Fax (617) 787-7807

# E Mount Series (E22)

## **Dimensions & Performance Characteristics**



Max. Load/Mount (lbs.)	Cup Type Tapped Core	Cup Type Thru Core	Weight (lbs.)
4.50	E22-02-40	E22-03-40	.045
7.00	E22-02-50	E22-03-50	
10.00	E22-02-60	E22-03-60	



Barry Controls

40 Guest Street • Brighton, MA 02135-9105 • (617) 787-1555 • Fax (617) 787-7807

Dimensions and data are subject to change without notice.

For technical, design, or application assistance, call toll free:

1-800-BARRY MA